


ZAXIS-7 series

HITACHI

Reliable solutions

ZAXIS160/180



HYDRAULIC EXCAVATOR

Model code : ZX160LC-7

Engine rated power : 101.3 kW (ISO14396) /
98.6 kW (ISO9249)

Operating weight : 17 700 – 19 000 kg

Bucket ISO heaped : 0.52 – 0.82 m³

Model code : ZX180LC-7 / ZX180LCN-7

Engine rated power : 101.3 kW (ISO14396) /
98.6 kW (ISO9249)

Operating weight : 18 900 – 20 500 kg

Bucket ISO heaped : 0.51 – 0.91 m³

You're in control

You're at the heart of Hitachi's design for its latest range of excavators. To continuously improve on previous generation machines we've focused on enhancing your experience in the cab as an operator.

We've considered the challenges you face as the owner of a successful business. And we've zoomed in on the ways in which we can support you over the life cycle of your machine.

By putting you at the heart of the Zaxis-7 range, we invite you to take control – over your workspace and your fleet. And by working in partnership, we will help you to create your vision.





Inside



In control of your business

8. Improve your profit



In control of your comfort

10. Feel the difference



In control of your environment

12. Increase your safety



In control of your assets

14. Boost your uptime



In control of your fleet

16. Manage your machine



In control of your uptime

18. Protect your investment



In control of your performance

20. Get more from your machine

Complete control

The new Zaxis-7 range of medium excavators puts you firmly in control, so you can feel assured of your machine's performance, and supported by the technological expertise and services that Hitachi provides.



The expanded cab interior provides a more comfortable working environment.



Sensors monitor oil continuously and contribute to preventative maintenance, helping to reduce downtime.



ConSite Pocket app allows you to manage and monitor your fleet remotely.



Options such as Hitachi ground engaging tools enable you to enhance the performance of your excavator.



Improved access to components ensures maintenance is quick and easy.





Integrated console and seat suspension gives a greater sense of control, and helps to reduce fatigue.



Visibility of the job site is excellent thanks to the Aerial Angle camera system and new LCD monitor.



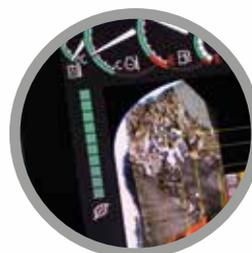
Reduced swing radius of the ZX180-7 improves safety.



Powerful and durable new engine enhances performance with lower fuel consumption.



HIOS IV reduces fuel consumption while maintaining productivity.



The ECO gauge on the monitor indicates how to lower fuel consumption and reduce costs.



1

2

3

4

5

16

15

13

14

6

7

8

9

11

12

10

Control zone

Enhanced comfort and safety features are at your fingertips in the refined cab of Zaxis-7 excavators, giving you the power to perform productively, with ease and reduced fatigue.

- 1 **Increased sweeping area of parallel link wiper** enhances visibility in difficult working conditions.
- 2 **Air conditioning and audio** are easily controlled via the monitor.
- 3 **Low-reflective colour 8" LCD monitor** is easy to view and navigate.
- 4 **USB socket and smartphone holder** helps you stay connected.
- 5 **Drinks holder** is easy to detach for cleaning.
- 6 **Additional joystick controls** for effortless operation.
- 7 **Ergonomic design** gives you convenient access to controls.
- 8 **Bluetooth®** for hands-free calls and **DAB+** radio for music while you work.
- 9 **Multifunctional control panel** makes operation easier.
- 10 **Improved sound isolation** makes this one of the quietest cabs in the market.
- 11 **User-friendly storage space** keeps your workspace tidy and clutter-free.
- 12 **Coat hooks** take care of your personal belongings.
- 13 **One-touch adjustment lever for console** so you can work comfortably in the optimum position.
- 14 **Integrated console and seat suspension** gives a greater sense of control and helps to reduce fatigue.
- 15 **Increased legroom** creates a more spacious cab.
- 16 **Optimal pedal layout** helps to reduce fatigue.



Operation is easy with ergonomically designed controls and switches.



Bluetooth® connection for hands-free calls while you work.

In control of your business



Improve your profit


The success of your business depends on the reliability and efficiency of your construction machinery. With Hitachi's latest Zaxis-7 medium excavators, you can count on the highest quality, the ultimate in operating comfort and reduced running costs – all of which will have a positive impact on your bottom line.

You can look forward to increasing your profits thanks to the impressive fuel economy of these Stage-V compliant machines. The stunning new-look ZX160-7 and ZX180-7 deliver up to 7% less fuel consumption than the previous models. Fuel consumption is reduced by improvements to the industry-leading Hitachi hydraulic system and travel device.

Your operators can also control fuel efficiency – and reduce costs – by using the all-new ECO gauge. This is clearly visible on the multifunctional colour LCD eight-inch monitor.

In addition, you can boost your profits by working on a wider range of projects thanks to the excellent versatility of Zaxis-7 excavators. Both models are available with mono or 2-piece boom. The ZX180-7 is available with a long undercarriage (LC) for optimal stability and narrow (LCN) for easy transportation. The reduced swing radius of the ZX180-7 also makes it suitable for working in confined spaces. Different attachments are quickly changed using the enhanced attachment support system on the monitor.

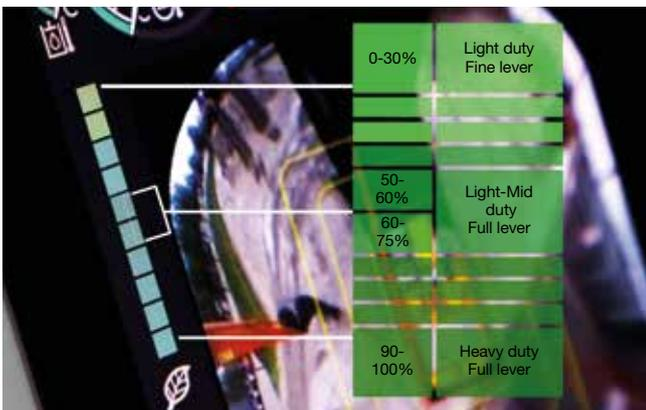
With a simple adjustment to suit your operator's preference and job site requirements, you can fine-tune your machine for optimum productivity – while still reducing fuel consumption.



A fuel saving of up to 7% is achieved with the HIOS IV hydraulic system.



HIOS IV hydraulic system reduces fuel consumption while maintaining productivity.



The ECO gauge helps to deliver better fuel consumption.



The attachment support system enables increased versatility.



You're in control with a spacious, tidy and enjoyable working environment.



The cab has ample space for your belongings.



The LCD monitor is easy to view with hi-res anti-glare screen.



In control of your comfort



Feel the difference

Hitachi's redesigned, state-of-the-art Zaxis-7 excavator cab gives you the perfect working environment. The ultra-spacious ZX160-7 and ZX180-7 offer you an industry-leading, first-class cab with the ultimate in comfort and quality, as well as some of the lowest noise levels in the market and 16% less vibration than the previous generation.

Feel the difference with the synchronised motion of the seat and console, designed to ensure you feel less tired at the end of the working day. Stretch out in the most spacious Hitachi cab yet, with improved pedal layout, ample head clearance and legroom. And sit comfortably thanks to the easily adjustable console height with three positions to choose from.

Easy operation comes from the new ergonomic design of the console and switches, and convenient access to controls. You can navigate quickly through the menu on the 8" LCD monitor with the multifunctional controller. The hi-res anti-glare screen is also easier to view, and the refreshed layout offers a clear display and desirable functionality – such as air conditioning, DAB+ radio and Bluetooth®.

With more storage for your personal belongings, such as your coat, smartphone and drink, you'll feel instantly relaxed and ready for your shift. Added practical functions to the joysticks, such as wiper, engine idle and audio mute controls, will make your working day effortless and enjoyable.



Ergonomic multifunctional control panel provides easy access.

In control of your environment



Increase your safety

Your ability to work safely is vital, not only for your own wellbeing, but also for the successful completion of any project. To protect yourself and your machine from potential hazards, the new Hitachi Zaxis-7 excavators give you a superior view of your surroundings, so you can see the job site from all angles.

The visibility you enjoy from the cab includes an exceptional 270-degree bird's-eye view with the Aerial Angle camera system. You can choose from six image options to view the machine's immediate environment, which enables you to control your own safety – as well as that of those around you.

To help you to work more confidently and efficiently, even in the most challenging of conditions, Zaxis-7 excavators are fitted with some impressive new features. From the LED work lights and the windscreen wiper with an increased sweeping area, to the large reflective strips on the counterweight and optional roller sunshades, you'll have the visibility you need when it matters most.

Safety is enhanced by the reduced swing radius of the ZX180-7. The upper structure is 340mm shorter than the previous ZX190LC-6 model.

Attention to detail is also fundamental to a safe working environment – and the repositioning of the pilot shutoff lever is a perfect example. It is now within easy reach to prevent any unintentional actions.



The pilot shutoff lever offers enhanced safety in the cab.



Wider wiper design provides greater visibility.



Control your safety with the 270-degree view Aerial Angle camera system.



Choose between different image layouts to suit your working environment.



LED work lights improve visibility in challenging conditions.



Designed for durability and easy maintenance, Zaxis-7 excavators increase uptime and reduce the total cost of ownership.



Service intervals for the CSF filter have increased from 4,000 to 6,500 hours.



Filters have been repositioned for easy access.



Easy cleaning features ensure minimal downtime.



In control of your assets



Boost your uptime

Completing a project on time and on budget depends on the ability of your construction equipment to perform all day, every day. That's why Hitachi owners have profited from generations of ultra-reliable and durable machinery – and the Zaxis-7 range is no exception.

The latest Hitachi medium excavators have been built to last, so that you can remain in complete control of your assets. They have been tested rigorously and continuously at dedicated facilities in Japan with the goal of significantly boosting your uptime.

As a result, a wide range of durable new components have been fitted to the latest Stage-V compliant machines – even down to the detail of the rigidity of the door hinges. Now standard on the ZX160-7 and ZX180-7 are improved hose clamps to prevent oil and water leaks, which reduces unscheduled downtime.

By prioritising easy maintenance and cleaning features on the ZX160-7 and ZX180-7, downtime is kept to a minimum. Easy lubrication of arm joint pins, improved access to filters and the battery, and the ability to remove ice from the fuel suction line, will save you both time and money.



Manage your machine

Hitachi offers a wide range of after-sales services to help you feel in total control of your fleet and workload. These initiatives give you access to vital data and tools to manage your machine.

Remote monitoring systems Owner's Site and ConSite send operational data daily via GPRS or satellite from your excavator to www.globaleservice.com. This includes: ratios of operating hours to enhance efficiency; fuel consumption to manage running costs; and machine location for planning purposes. ConSite summarises the information in a monthly email.

The ConSite Pocket App sends you real-time alerts for issues arising with your machine. You'll receive recommendations on what to do and step-by-step help guides. The app also enables you to see the location of your fleet.

A unique innovation continuously monitors the quality of engine and hydraulic oil, 24/7. Data is transmitted daily via two oil sensors to Global e-Service. These detect if the oil quality has deteriorated, due to contamination or low viscosity. If this happens, you and your authorised Hitachi dealer will receive an alert.

This innovative feature provides accurate estimations of when oil changes are required. It reduces maintenance and unscheduled downtime, and gives you peace of mind thanks to scheduled servicing and ultimately a higher resale value.



The unique oil sensor reduces maintenance and downtime.



A wide range of data on Global e-Service enhances efficiency.



The alerts on the ConSite Pocket App provide real-time information.



Hitachi offers a wide range of after-sales services for planning maintenance and managing running costs.



Minimise downtime with Hitachi Genuine Parts.



HELP extended warranties and service contracts provide optimal performance.



Hitachi Premium Rental enables you to pay as you earn.



Hitachi provides the highest level of technical support.



In control of your uptime



Protect your investment

If your machine will be working in severe conditions, or you want to minimise repair costs, you can take advantage of a unique extended warranty programme called HELP (Hitachi Extended Life Program) and comprehensive service contracts. These can help to optimise performance, reduce downtime and ensure a higher resale value.

We apply the same technological expertise to our wide range of high-quality parts as we do our machines. As a result, you can minimise unscheduled downtime and ensure maximum availability.

The parts range includes Hitachi Genuine Parts, Performance Parts, filters, undercarriages, and remanufactured components. We also offer ground engaging tools and buckets, which have been manufactured to the same exacting standards.

As your business grows, you may need to extend your fleet to meet the demands of new contracts. Why not try before you buy with the Hitachi Premium Rental programme? This gives you immediate access to Zaxis-7 medium excavators for a period of one month to a year.

Along with the reliability, quality and service you would expect from the Hitachi brand, Hitachi Premium Rental offers flexible contracts and fixed costs that make it easier for you to budget.

In control of your performance



GET more from your machine

Designed to work in perfect harmony with your machine, Hitachi's durable hydraulic breakers, buckets and ground engaging tools (GET) will increase your profit by maximising productivity and uptime. Manufactured to the same high standards as all Hitachi construction equipment, they offer unrivalled reliability and exceptional performance.

Buckets

You can increase the versatility of your excavator by choosing the right bucket for the job. For loading light materials or heavy-duty work, Hitachi buckets can be customised to meet your needs. You have a wide range of options to choose from – including GD, HD and XHD buckets with different capacities and widths – and quick coupler connections such as CW, pin grabber and S-coupling are also available.

Ground engaging tools

You can enhance the digging power and productivity of your excavator with Hitachi GET. Quick and safe to install and replace, they fit precisely to your attachments and can be tailored to suit the task. Using Hitachi GET can reduce your maintenance costs and downtime, lower fuel consumption and enhance the overall performance of your machine.

Breakers

High-performance hydraulic breakers – approved by Hitachi – are perfectly suited to medium excavators. They are easy to maintain and user-friendly, and their high-quality materials ensure a long lifetime. This means reduced maintenance costs, fewer replacement parts and minimal downtime.



Hitachi buckets, GET and breakers are manufactured to the same high standards as all Hitachi construction equipment.



Hitachi offers a wide range of attachments.



Hitachi breakers are lightweight with high impact energy.



Hitachi GET include self-sharpening teeth and reliable adapters to ensure a precise fit.



EH dump trucks and EX ultra-large excavators



Special application excavators



Create your vision

In control of your world

When you take delivery of a Hitachi machine, you become part of the latest generation of a global family. With a 50-year heritage in designing hydraulic excavators, and a reputation as the industry's leading mining machine manufacturer, the Hitachi network will give you access to a range of exceptional construction equipment.

Like the new Zaxis-7 excavators, Hitachi wheel loaders, rigid dump trucks, and special application machines incorporate advanced technology and pioneering expertise. This is inspired by parent company Hitachi Ltd, which was founded on the philosophy to make a positive contribution to society through technology.

In addition to the latest products made at state-of-the-art facilities and built to the highest quality standards, you'll have the support of our experienced engineers and dedicated dealer personnel. You'll also benefit from market-leading services and initiatives, such as Premium Rental and Premium Used, which have been created to enhance your experience as a Hitachi customer.

Whatever vision you wish to create, Hitachi has the product, people, solutions and services you need to make it become a reality – and empower you to take control of your world.



ZW wheel loaders



Mini excavators

SPECIFICATIONS

ENGINE

Model	Yanmar 4TN107
Type	4-cycle water-cooled, common rail direct injection
Aspiration	Turbocharged, intercooled, cooled EGR
Aftertreatment	DOC+CSF+SCR
No. of cylinders	4
Rated power	
ISO 14396 : 2002	101.3 kW at 1 900 min ⁻¹
ISO 9249 : 2007	98.6 kW at 1 900 min ⁻¹
Maximum torque	602 Nm at 1 500 min ⁻¹
Piston displacement	4.567 L
Bore and stroke	107 mm x 127 mm
Batteries	2 x 12 V / 93 Ah

HYDRAULIC SYSTEM

Hydraulic Pumps

Main pumps	2 variable displacement axial piston pumps
Maximum oil flow	2 x 190 L/min
Pilot pump	1 gear pump
Maximum oil flow	31.9 L/min

Hydraulic Motors

Travel	2 variable displacement axial piston motors
Swing	1 axial piston motor

Relief Valve Settings

Unit: MPa

	ZX160LC-7	ZX180LC-7 / ZX180LCN-7
Implement circuit	34.3	34.3
Swing circuit	29.3	32.4
Travel circuit	34.3	34.3
Pilot circuit	3.9	3.9
Power boost	38.0	38.0

Hydraulic Cylinders

ZX160LC-7

Unit: mm

	Quantity	Bore	Rod diameter
Boom	2	110	80
Arm	1	120	90
Bucket	1	105	75
Positioning *1	1	140	95

*1 : For 2-piece boom

ZX180LC-7 / ZX180LCN-7

Unit: mm

	Quantity	Bore	Rod diameter
Boom	2	120	85
Arm	1	125	90
Bucket	1	105	75
Positioning *1	1	150	100

*1 : For 2-piece boom

UPPERSTRUCTURE

Revolving Frame

D-section frame for resistance to deformation.

Swing Device

Axial piston motor with planetary reduction gear is bathed in oil. Swing circle is single-row. Swing parking brake is spring-set/hydraulic-released disc type.

ZX160LC-7

Swing speed	13.3 min ⁻¹
Swing torque	44 kNm

ZX180LC-7 / ZX180LCN-7

Swing speed	14.1 min ⁻¹
Swing torque	53 kNm

UNDERCARRIAGE

Tracks

Tractor-type undercarriage. Welded track frame using selected materials. Side frame welded to track frame. Lubricated track rollers, idlers, and sprockets with floating seals. Track shoes with triple grousers made of induction-hardened rolled alloy. Heat-treated connecting pins with dirt seals. Hydraulic (grease) track adjusters with shock-absorbing recoil springs.

Numbers of Rollers and Shoes on Each Side

	ZX160LC-7	ZX180LC-7 / ZX180LCN-7
Upper rollers	2	2
Lower rollers	7	7
Track shoes	43	46
Track guards	1	1

Travel Device

Each track driven by 2-speed axial piston motor. Parking brake is spring-set/hydraulic-released disc type. Automatic transmission system: High-Low.

Travel speeds	High : 0 to 5.3 km/h Low : 0 to 3.4 km/h
Maximum traction force ...	164 kN
Gradeability	70% (35 degree) continuous

ENVIRONMENT

Engine Emissions

EU Stage V

Sounds Level

ZX160LC-7

Sound level in cab according to ISO 6396 : 2008 LpA 70 dB(A)

External sound level according to ISO 6395 : 2008 and

EU Directive 2000/14/ECLwA 100 dB(A)

ZX180LC-7 / ZX180LCN-7

Sound level in cab according to ISO 6396 : 2008..... LpA 69 dB(A)

External sound level according to ISO 6395 : 2008 and

EU Directive 2000/14/ECLwA 100 dB(A)

Air Conditioning System

The air conditioning system contains fluorinated greenhouse gases.

Refrigerant type: HFC-134a, GWP: 1 430, Amount: 0.85 kg, CO₂e: 1.22 ton.

SERVICE REFILL CAPACITIES

Unit: L

	ZX160LC-7	ZX180LC-7 / ZX180LCN-7
Fuel tank	285.0	285.0
Engine coolant	23.0	23.0
Engine oil	22.0	22.0
Swing device	6.9	6.9
Travel device (each side)	6.8	6.8
Hydraulic system	210.0	210.0
Hydraulic oil tank	125.0	125.0
DEF / Adblue [®] Tank	35.0	35.0

WEIGHTS AND GROUND PRESSURE

Operating Weight and Ground Pressure

			ZX160LC-7			
Boom type			Monoblock		2-Piece	
Shoe type	Shoe width (mm)	Arm length (m)	kg	kPa	kg	kPa
Triple grouser	500	2.58	17 700	51	18 200	53
	600	2.58	17 900	43	18 400	44
	700	2.58	18 200	37	18 700	38
	800	2.58	18 500	33	19 000	34

Including 0.63 m³ (ISO 7451 : 2007 heaped) bucket weight (500 kg) and counterweight (3 050 kg).

			ZX180LC-7				ZX180LCN-7			
Boom type			Monoblock		2-Piece		Monoblock		2-Piece	
Shoe type	Shoe width (mm)	Arm length (m)	kg	kPa	kg	kPa	kg	kPa	kg	kPa
Triple grouser	500	2.71	-	-	-	-	18 900	51	19 700	53
	600	2.71	19 200	43	20 000	45	19 200	43	19 900	44
	700	2.71	19 500	37	20 300	39	19 400	37	20 200	39
	800	2.71	19 800	33	20 500	34	-	-	-	-

Including 0.70 m³ (ISO 7451 : 2007 heaped) bucket weight (600 kg) and counterweight (3 370 kg).

SPECIFICATIONS

BASIC MACHINE WEIGHT AND COMPONENTS WEIGHT

Basic Machine Weight and Overall Width

Excluding front end attachment, fuel, hydraulic oil and coolant etc. Including counterweight.

Shoe Type	Shoe width (mm)	ZX160LC-7	
		Weight (kg)	Overall width (mm)
Triple grouser	500	14 200	2 520
	600	14 400	2 590
	700	14 700	2 690
	800	15 000	2 890

Shoe Type	Shoe width (mm)	ZX180LC-7		ZX180LCN-7	
		Weight (kg)	Overall width (mm)	Weight (kg)	Overall width (mm)
Triple grouser	500	–	–	14 900	2 520
	600	15 200	2 800	15 200	2 590
	700	15 500	2 900	15 400	2 690
	800	15 800	3 000	–	–

Components Weight

Unit: kg

	ZX160LC-7	ZX180LC-7 / ZX180LCN-7
Counterweight	3 050	3 370
Monoblock boom (with arm cylinder and boom cylinder)	1 650	1 950
2-Piece boom (with arm cylinder and boom cylinder)	2 170	2 710
Arm 2.58 m (with bucket cylinder)	810	–
Arm 2.71 m (with bucket cylinder)	–	900
Bucket ISO 7451 : 2007 0.63 m ³	500	–
Bucket ISO 7451 : 2007 0.70 m ³	–	600

BUCKET AND ARM DIGGING FORCE

Unit: kN

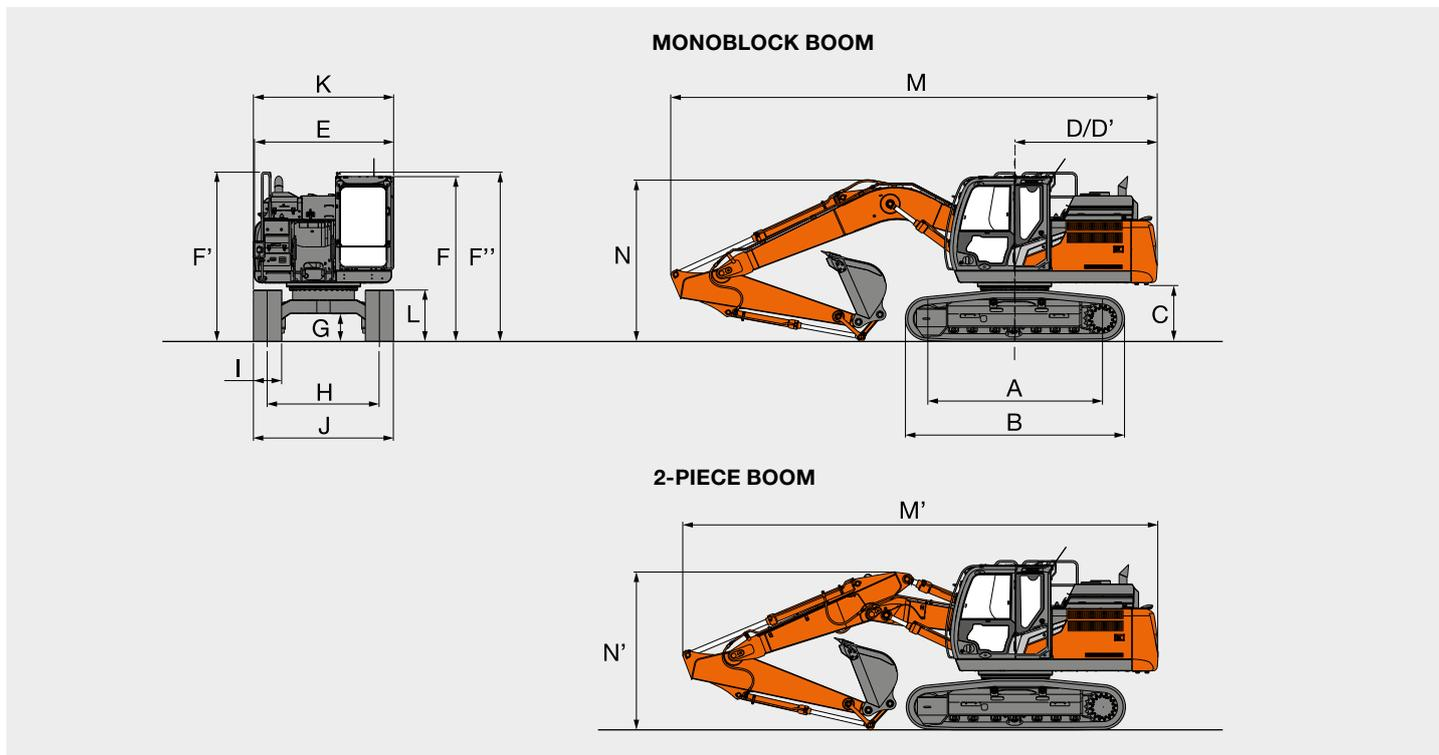
	ZX160LC-7	ZX180LC-7 / ZX180LCN-7
Arm length	2.58 m	2.71 m
Bucket digging force* ISO 6015 : 2006	112	127
Arm crowd force* ISO 6015 : 2006	91	95

* At power boost

SPECIFICATIONS

ZX160LC-7

DIMENSIONS



Unit: mm

	ZX160LC-7
A Distance between tumblers	3 100
B Undercarriage length	3 920
*1 C Counterweight clearance	980
D Rear-end swing radius	2 550
D' Rear-end length	2 530
E Overall width of upperstructure	2 500
F Overall height of cab	2 950
F' Overall height of handrail	3 030
F'' Overall height of handrail (on cab)	3 020
*1 G Min. ground clearance	470
H Track gauge	1 990
I Track shoe width	G 500
J Undercarriage width	2 500
K Overall width	2 520
*1 L Track height with triple grouser shoes	920
MONOBLOCK BOOM	
M Overall length	
With arm 2.58 m	8 620
N Overall height of boom	
With arm 2.58 m	2 860
2-PIECE BOOM	
M' Overall length	
With arm 2.58 m	8 420
N' Overall height of boom	
With arm 2.58 m	2 830

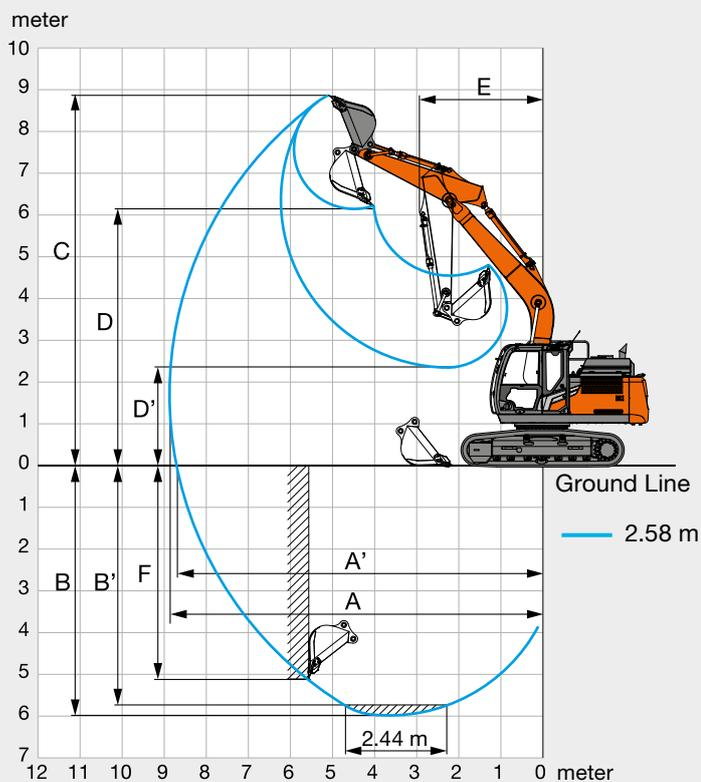
*1 Excluding track shoe lug G: Triple grouser shoe

SPECIFICATIONS

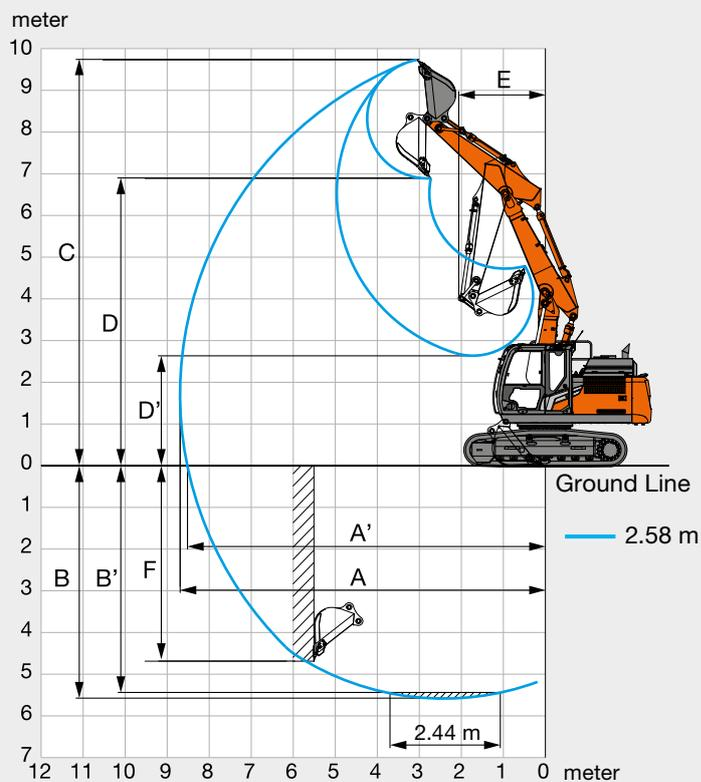
ZX160LC-7

WORKING RANGES

MONOBLOCK BOOM



2-PIECE BOOM



Unit: mm

	ZX160LC-7	
Front Type	Monoblock boom	2-Piece boom
Arm length	2.58 m	2.58 m
A Max. digging reach	8 870	8 690
A' Max. digging reach (on ground)	8 700	8 510
B Max. digging depth	5 980	5 580
B' Max. digging depth for 2.44 m level	5 740	5 470
C Max. cutting height	8 880	9 740
D Max. dumping height	6 170	6 900
D' Min. dumping height	2 360	2 640
E Min. swing radius	2 910	2 070
F Max. vertical wall digging depth	5 150	4 710

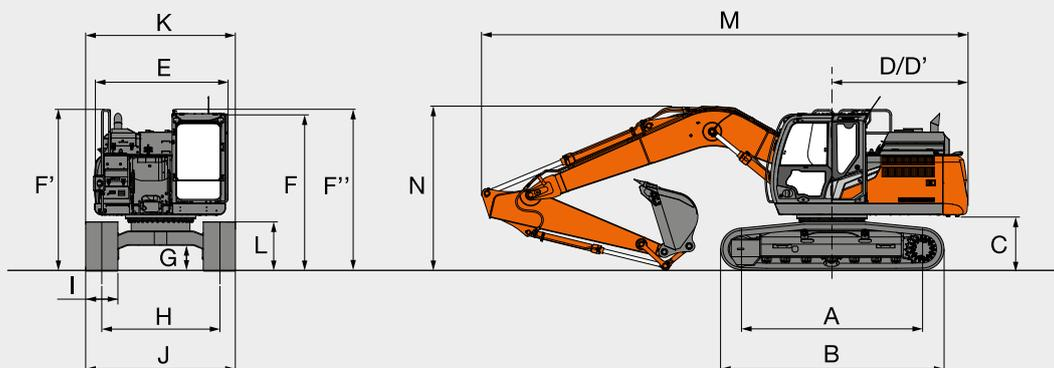
Excluding track shoe lug

SPECIFICATIONS

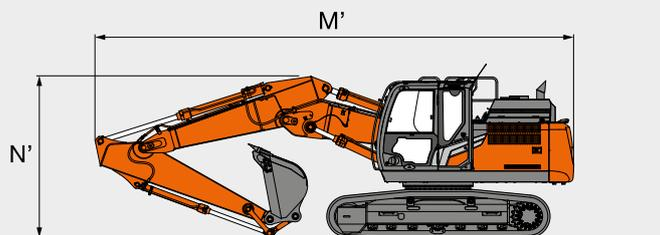
ZX180LC-7 / ZX180LCN-7

DIMENSIONS

MONOBLOCK BOOM



2-PIECE BOOM



Unit: mm

	ZX180LC-7	ZX180LCN-7
A Distance between tumblers	3 370	3 370
B Undercarriage length	4 170	4 170
*1 C Counterweight clearance	980	980
D Rear-end swing radius	2 550	2 550
D' Rear-end length	2 530	2 530
E Overall width of upperstructure	2 500	2 500
F Overall height of cab	2 950	2 950
F' Overall height of handrail	3 030	3 030
F'' Overall height of handrail (on cab)	3 020	3 020
*1 G Min. ground clearance	450	450
H Track gauge	2 200	1 990
I Track shoe width	G 600	G 500
J Undercarriage width	2 800	2 500
K Overall width	2 800	2 520
*1 L Track height with triple grouser shoes	920	920
MONOBLOCK BOOM		
M Overall length		
With arm 2.71 m	9 050	9 050
N Overall height of boom		
With arm 2.71 m	3 090	3 090
2-PIECE BOOM		
M' Overall length		
With arm 2.71 m	8 910	8 910
N' Overall height of boom		
With arm 2.71 m	3 040	3 040

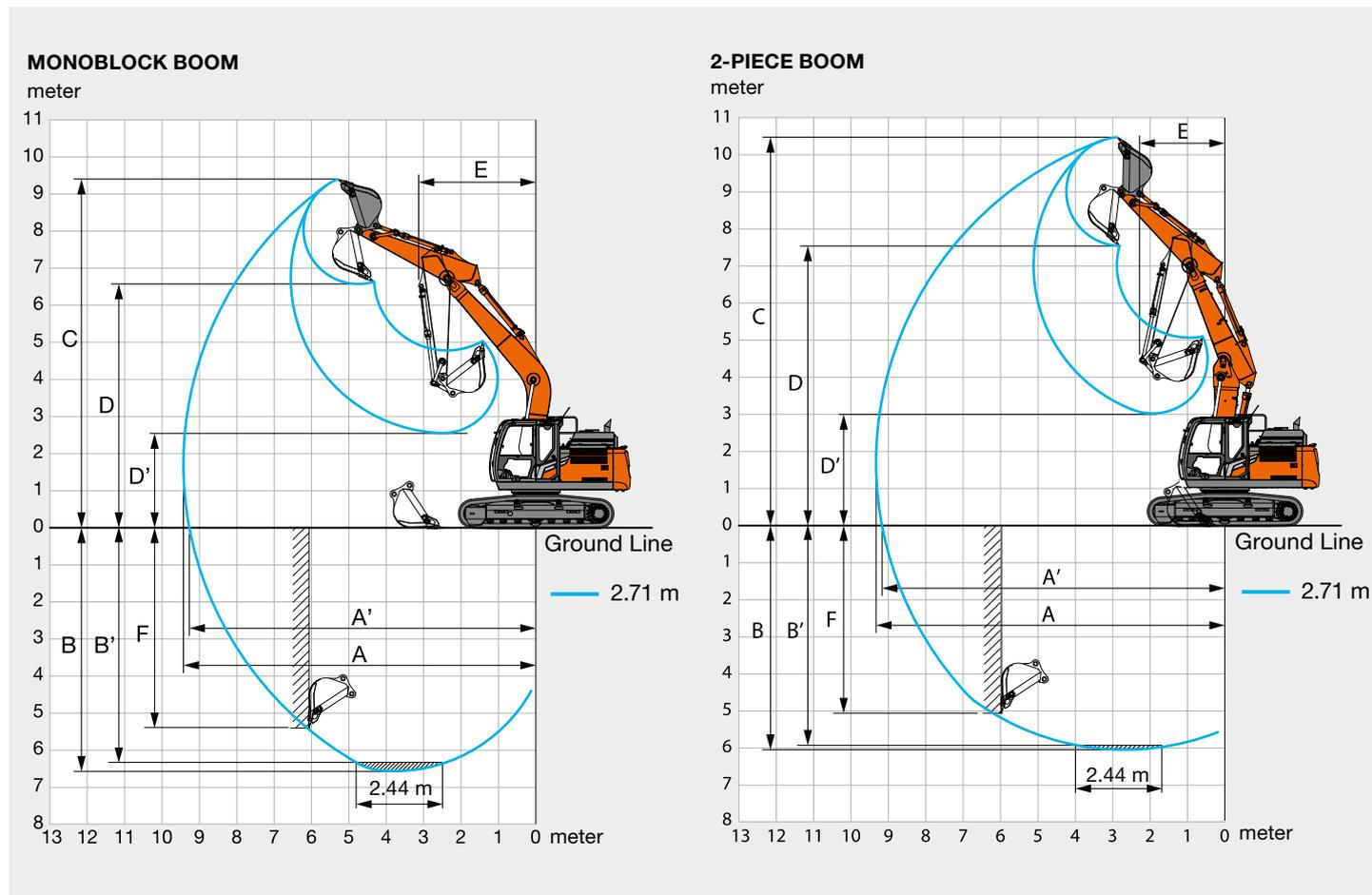
*1 Excluding track shoe lug

G: Triple grouser shoe

SPECIFICATIONS

ZX180LC-7 / ZX180LCN-7

WORKING RANGES



Unit: mm

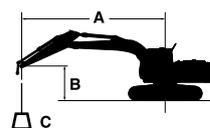
Front Type	ZX180LC-7 / ZX180LCN-7	
	Monoblock boom	2-Piece boom
Arm length	2.71 m	2.71 m
A Max. digging reach	9 430	9 350
A' Max. digging reach (on ground)	9 270	9 190
B Max. digging depth	6 570	6 050
B' Max. digging depth for 2.44 m level	6 320	5 940
C Max. cutting height	9 400	10 530
D Max. dumping height	6 570	7 590
D' Min. dumping height	2 550	3 050
E Min. swing radius	3 130	2 230
F Max. vertical wall digging depth	5 550	5 100

Excluding track shoe lug

MACHINE CAPACITIES

ZX160LC-7

- Notes:
1. Ratings are based on ISO 10567 : 2007.
 2. Machine capacity does not exceed 75% of tipping load with the machine on firm, level ground or 87% full hydraulic capacity.
 3. The load point is the center-line of the bucket pivot mounting pin on the arm.
 4. *Indicates load limited by hydraulic capacity.
 5. 0 m = Ground.



- A: Load radius
B: Load point height
C: Machine capacity

For machine capacities, subtract installed attachment and quick hitch weight from machine capacities.

To determine lifting capacities, apply "Rating over-side or 360 degrees" machine capacities from the table and deduct weight of installed attachment and quick hitch.

Optional feature may affect machine performance.

ZX160LC-7 MONOBLOCK BOOM

Rating over-front Rating over-side or 360 degrees Unit : kg

Conditions	Load point height m	Load radius								At max. reach				
		1.5 m		3.0 m		4.5 m		6.0 m				meter		
Boom 5.10 m	6.0									*3 280	*3 280	*3 130	*3 130	6.05
Arm 2.58 m	4.5					*4 540	*4 540	*4 270	3 530	*3 060	2 820			6.89
Counterweight 3 050 kg	3.0			*8 830	*8 830	*5 840	5 170	*4 810	3 390	*3 170	2 500			7.33
	1.5					*7 220	4 830	5 010	3 240	*3 450	2 380			7.44
	0 (Ground)			*6 250	*6 250	7 500	4 620	4 880	3 130	3 750	2 430			7.23
	-1.5	*5 730	*5 730	*10 400	8 390	7 430	4 560	4 840	3 090	4 160	2 680			6.69
	-3.0	*10 300	*10 300	*10 970	8 540	7 500	4 620					5 260	3 360	5.72
	-4.5											*6 050	5 770	3.98

ZX160LC-7 2-PIECE BOOM

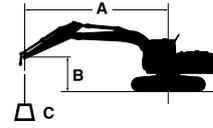
Rating over-front Rating over-side or 360 degrees Unit : kg

Conditions	Load point height m	Load radius								At max. reach				
		1.5 m		3.0 m		4.5 m		6.0 m				meter		
2-Piece Boom	7.5									*3 600	*3 600			4.3
Arm 2.58 m	6.0					*4 430	*4 430			*3 140	*3 140			5.83
Counterweight 3 050 kg	4.5			*4 950	*4 950	*4 970	*4 970	*3 970	3 600	*3 030	2 940			6.69
	3.0	*13 880	*13 880	*10 060	9 740	*5 760	5 390	*4 220	3 550	*3 120	2 580			7.14
	1.5	*14 920	*14 920	*11 640	9 490	*7 130	5 210	*4 660	3 410	*3 380	2 440			7.26
	0 (Ground)	*12 420	*12 420	*12 560	9 460	*7 750	5 150	5 000	3 230	*3 820	2 490			7.05
	-1.5	*16 100	*16 100	*12 760	8 980	7 740	4 800	4 890	3 100	4 350	2 770			6.49
	-3.0	*18 640	*18 640	*12 430	8 730	*7 400	4 650			*4 650	3 540			5.48

MACHINE CAPACITIES

ZX180LC-7 / ZX180LCN-7

- Notes: 1. Ratings are based on ISO 10567 : 2007.
 2. Machine capacity does not exceed 75% of tipping load with the machine on firm, level ground or 87% full hydraulic capacity.
 3. The load point is the center-line of the bucket pivot mounting pin on the arm.
 4. *Indicates load limited by hydraulic capacity.
 5. 0 m = Ground.



- A: Load radius
 B: Load point height
 C: Machine capacity

For machine capacities, subtract installed attachment and quick hitch weight from machine capacities.

To determine lifting capacities, apply "Rating over-side or 360 degrees" machine capacities from the table and deduct weight of installed attachment and quick hitch.

Optional feature may affect machine performance.

ZX180LC-7 MONOBLOCK BOOM

Rating over-front Rating over-side or 360 degrees Unit : kg

Conditions	Load point height m	Load radius										At max. reach		
		1.5 m		3.0 m		4.5 m		6.0 m		7.5 m				meter
Boom 5.50 m Arm 2.71 m Counterweight 3 370 kg	6.0							*4 480	4 240			*3 380	*3 380	6.69
	4.5					*5 340	*5 340	*4 860	4 130			*3 340	2 900	7.45
	3.0					*7 020	6 010	*5 610	3 940	4 310	2 800	*3 460	2 600	7.86
	1.5					*8 660	5 580	5 880	3 740	4 210	2 710	*3 740	2 480	7.96
	0 (Ground)			*4 860	*4 860	8 890	5 340	5 710	3 600	4 140	2 650	3 930	2 520	7.77
	-1.5	*5 170	*5 170	*8 790	*8 790	8 810	5 260	5 640	3 530			4 300	2 740	7.27
	-3.0	*9 310	*9 310	*13 200	10 100	8 870	5 320	5 690	3 570			5 220	3 300	6.38
	-4.5			*10 580	10 440	*7 370	5 520					*6 610	4 910	4.90

ZX180LCN-7 MONOBLOCK BOOM

Rating over-front Rating over-side or 360 degrees Unit : kg

Conditions	Load point height m	Load radius										At max. reach		
		1.5 m		3.0 m		4.5 m		6.0 m		7.5 m				meter
Boom 5.50 m Arm 2.71 m Counterweight 3 370 kg	6.0							*4 480	3 790			*3 380	3 140	6.69
	4.5					*5 340	*5 340	*4 860	3 680			*3 340	2 580	7.45
	3.0					*7 020	5 300	*5 610	3 490	4 230	2 480	*3 460	2 300	7.86
	1.5					*8 660	4 890	5 780	3 300	4 140	2 390	*3 740	2 190	7.96
	0 (Ground)			*4 860	*4 860	8 740	4 650	5 610	3 160	4 060	2 320	3 860	2 210	7.77
	-1.5	*5 170	*5 170	*8 790	8 460	8 650	4 580	5 540	3 090			4 220	2 410	7.27
	-3.0	*9 310	*9 310	*13 200	8 610	8 710	4 630	5 590	3 130			5 120	2 900	6.38
	-4.5			*10 580	8 930	*7 370	4 830					*6 610	4 310	4.90

ZX180LC-7 2-PIECE BOOM

Rating over-front Rating over-side or 360 degrees Unit : kg

Conditions	Load point height m	Load radius										At max. reach		
		1.5 m		3.0 m		4.5 m		6.0 m		7.5 m				meter
2-Piece Boom Arm 2.71 m Counterweight 3 370 kg	9.0											*4 990	*4 990	2.80
	7.5					*4 850	*4 850					*3 640	*3 640	5.29
	6.0					*5 170	*5 170	*4 560	4 270			*3 300	*3 300	6.59
	4.5			*6 570	*6 570	*6 290	*6 290	*5 000	4 310			*3 220	2 910	7.36
	3.0	*14 060	*14 060	*12 720	11 680	*7 590	6 450	*5 450	4 230	*4 140	2 780	*3 300	2 590	7.77
	1.5	*11 970	*11 970	*13 390	11 460	9 300	6 220	6 030	4 040	4 220	2 690	*3 540	2 460	7.88
	0 (Ground)	*11 530	*11 530	*14 650	11 240	9 270	6 020	5 960	3 780	4 130	2 590	3 970	2 490	7.69
	-1.5	*14 860	*14 860	*15 080	10 600	9 330	5 620	5 750	3 570			4 360	2 720	7.18
	-3.0	*17 200	*17 200	*14 900	10 340	9 020	5 360	*5 420	3 520			*4 480	3 320	6.28
	-4.5			*9 280	*9 280							*7 310	*7 310	3.56

ZX180LCN-7 2-PIECE BOOM

Rating over-front Rating over-side or 360 degrees Unit : kg

Conditions	Load point height m	Load radius										At max. reach		
		1.5 m		3.0 m		4.5 m		6.0 m		7.5 m				meter
2-Piece Boom Arm 2.71 m Counterweight 3 370 kg	9.0											*4 990	*4 990	2.80
	7.5					*4 850	*4 850					*3 640	*3 640	5.29
	6.0					*5 170	*5 170	*4 560	3 820			*3 300	3 170	6.59
	4.5			*6 570	*6 570	*6 290	6 020	*5 000	3 860			*3 220	2 570	7.36
	3.0	*14 060	*14 060	*12 720	10 420	*7 590	5 830	*5 450	3 780	*4 140	2 450	*3 300	2 270	7.77
	1.5	*11 970	*11 970	*13 390	10 110	9 180	5 770	*5 950	3 580	4 150	2 360	*3 540	2 150	7.88
	0 (Ground)	*11 530	*11 530	*14 650	9 660	9 160	5 290	5 870	3 330	4 050	2 260	3 900	2 170	7.69
	-1.5	*14 860	*14 860	*15 080	9 050	9 170	4 910	5 650	3 120			4 280	2 380	7.18
	-3.0	*17 200	*17 200	*14 900	8 800	8 870	4 660	*5 420	3 070			*4 480	2 900	6.28
	-4.5			*9 280	8 850							*7 310	6 730	3.56

EQUIPMENT

ENGINE	ZX160LC-7	ZX180LC-7 / ZX180LCN-7
Aftertreatment device	●	●
Air cleaner double filters	●	●
Alternator 80 A	●	●
Auto idle system	●	●
Auto shut-down control	●	●
Belt auto tensioner	●	●
Cartridge-type engine oil filter	●	●
Cartridge-type fuel main filter	●	●
Cold fuel resistance valve	○	○
ConSite OIL (sensor)*	●	●
DEF/AdBlue® tank inlet strainer and extension filler	●	●
DEF/AdBlue® tank	●	●
Dry-type air filter with evacuator valve (with air filter restriction indicator)	●	●
Dust-proof indoor net	●	●
ECO/PWR mode control	●	●
Electrical fuel feed pump	●	●
Engine oil drain coupler	●	●
Expansion tank	●	●
Fan guard	●	●
Fuel cooler	●	●
Fuel pre-filter with water separator	●	●
Isolation-mounted engine	●	●
Maintenance free pre-cleaner	○	○
Oil separator	●	●
Radiator, oil cooler and intercooler	●	●

HYDRAULIC SYSTEM		
Auto power lift	●	●
ConSite OIL (sensor)*	●	●
Control valve with main relief valve	●	●
Extra port for control valve	●	●
High mesh full flow filter	●	●
Hose rupture valve for arm cylinder	●	●
Hose rupture valve for boom cylinder	●	●
Pilot filter	●	●
Power boost	●	●
Restriction indicator for full flow filter	○	○
Suction filter	●	●
Swing dampener valve	●	●
Variable reliefvalve for breaker and crusher	●	●
Work mode selector	●	●

CAB	ZX160LC-7	ZX180LC-7 / ZX180LCN-7
All-weather sound suppressed steel cab	●	●
Auto control air conditioner	●	●
AUX function lever (breaker assist)	○	○
Bluetooth® integrated DAB+radio	●	●
Cab with P5A glass and roof wiper	○	○
Console height adjustment	●	●
Control lever auto-lock	●	●
CRES VII (center pillar reinforced structure) cab	●	●
Drink holder with hot and cool function	●	●
Electric double horn	●	●
Engine shut-off switch	●	●
Equipped with reinforced, tinted (green color) glass windows	●	●
Evacuation hammer	●	●
Floor mat	●	●
Footrest	●	●
Front window washer (2 points)	●	●
Glove compartment	●	●
Hands-free calling device	●	●
Hot and cool box	●	●
Intermittent windshield wipers	●	●
Key cylinder light	●	●
Laminated round glass window	○	○
LED room light	●	●
Magazine rack	●	●
OPG front guard Level II (ISO 10262 : 1998) compliant	○	○
OPG top guard Level I (ISO 10262 : 1998) compliant	●	●
OPG top guard Level II (ISO 10262 : 1998) compliant	○	○
Pilot shut-off lever	●	●
Power outlet 12 V and 24 V	●	●
Push button low idle	●	●
Rain guard (without OPG front guard)	●	●
Rear tray	●	●
Retractable seat belt	●	●
ROPS (ISO12117-2 : 2008) compliant cab	●	●
Rubber radio antenna	●	●
Seat : air suspension seat with heater	●	●
Seat adjustment part : backrest, armrest, height and angle, slide forward / back	●	●
Seat belt reminder	●	●
Short wrist control levers	●	●
Smartphone holder	●	●
Sunscreen roller type (multi-use front or side and rear window)	○	○
Transparent roof with slide curtain	●	●
USB power supply	●	●
Wide view wiper	●	●
Windows on front, upper, lower and left side can be opened	●	●
2 speakers	●	●
4 fluid-filled elastic mounts	●	●
8 inch monitor	●	●

*Engine oil and hydraulic oil monitoring sensor.

MONITOR SYSTEM	ZX160LC-7	ZX180LC-7 / ZX180LCN-7
Alarm buzzers: overheat, engine oil pressure, overload, SCR system trouble, etc	●	●
Alarms: overheat, engine warning, engine oil pressure, alternator, minimum fuel level, hydraulic filter restriction, air filter restriction, work mode, overload, SCR system trouble, etc	●	●
Display of meters: water temperature, hour, fuel rate, clock, DEF/AdBlue® rate, etc	●	●
Other displays: work mode, auto-idle, glow, rearview monitor, operating conditions, etc	●	●
35 languages selection	●	●

LIGHTS		
Additional boom LED light with cover	○	○
Additional cab roof front LED lights	○	○
Additional cab roof rear LED light	○	○
LED lights for camera (side and rear view camera)	○	○
Rotating lamp	○	○
2 working LED lights	●	●

UPPER STRUCTURE		
Aerial Angle® (270-degree view camera system)	●	●
Batteries 2 x 93 Ah	●	●
Battery disconnect switch	●	●
Cab top handhold	●	●
Counterweight 3 050 kg	●	—
Counterweight 3 370 kg	—	●
Electric fuel refilling pump with auto stop and filter	●	●
Fuel level float	●	●
Hydraulic oil level gauge	●	●
Lockable fuel refilling cap	●	●
Lockable machine covers	●	●
Lockable tool box	●	●
Platform handrail	●	●
Side view mirror (right and left)	●	●
Skid-resistant plates	●	●
Swing parking brake	●	●
Undercover	●	●
Utility space	●	●

● : Standard equipment ○ : Optional equipment — : Not applicable

UNDERCARRIAGE	ZX160LC-7	ZX180LC-7 / ZX180LCN-7
Bolt-on sprocket	●	●
Greasing type track adjuster	●	●
Reinforced track links with pin seals	●	●
Shoe: 500 mm triple grouser	●	— / ●
Shoe: 600 mm triple grouser	○	● / ○
Shoe: 700 mm triple grouser	○	○
Shoe: 800 mm triple grouser	○	○ / —
Towing hole for light weight object	●	●
Track undercover	●	●
Travel direction mark on track frame	●	●
Travel motor covers	●	●
Travel parking brake	●	●
Upper and lower rollers	●	●
1 track guard (each side)	●	●
2 track guards (each side)	—	○
4 tie down brackets	●	●

FRONT ATTACHMENTS		
Arm tip remote lubrication	●	●
Casted bucket link A	●	●
Centralized lubrication system	●	●
Dirt seal on all bucket pins	●	●
Flanged pin	●	●
HN bushing	●	●
Lower arm reinforcement	○	○
Reinforced bucket link B	○	○
Reinforced resin thrust plate	●	●
WC (tungsten-carbide) thermal spraying	●	●
Welded bucket link A with welded hook	○	○

ATTACHMENTS		
Accessories for 2 speed selector	○	○
Additional pump	○	○
Assist piping	○	○
Breaker and crusher piping	●	●
Pilot accumulator	●	●

MISCELLANEOUS		
ConSite	○	○
Global e-Service	●	●
Onboard information controller	●	●
Standard tool kit	●	●

Prior to operating this machine, including satellite communication system, in a country other than a country of its intended use, it may be necessary to make modifications to it so that it complies with the local regulatory standards (including safety standards) and legal requirements of that particular country. Please do not export or operate this machine outside the country of its intended use until such compliance has been confirmed. Please contact your Hitachi dealer in case of questions about compliance.

These specifications are subject to change without notice. Illustrations and photos show the standard models, and may or may not include optional equipment, accessories, and all standard equipment with some differences in color and features. Before use, read and understand the Operator's Manual for proper operation.

